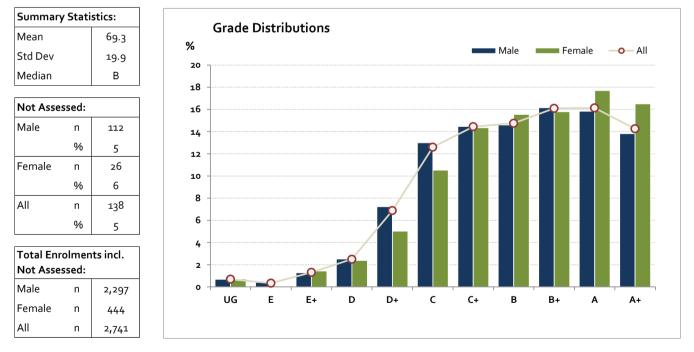


IT Applications

Graded Assessment 1 COURSEWORK UNIT 3

2013

<u> </u>			_	_	_	_	-	-	_	_			
Grade		UG	E	E+	D	D+	C	C+	В	B+	A	A+	Total
Male	n	15	9	28	55	158	284	316	319	353	346	302	2,185
	%	1	о	1	3	7	13	14	15	16	16	14	100
Female	n	3	0	6	10	21	44	60	65	66	74	69	418
	%	1	о	1	2	5	11	14	16	16	18	17	100
All	n	18	9	34	65	179	328	376	384	419	420	371	2,603
	%	1	о	1	2	7	13	14	15	16	16	14	100
Cumul	n	18	27	61	126	305	633	1,009	1,393	1,812	2,232	2,603	
	%	1	1	2	5	12	24	39	54	70	86	100	
Score Ra	nges	0-4	5-9	10-19	20-29	30-45	46-57	58-66	67-73	74-81	82-90	91-100	Max 100



The Victorian Curriculum and Assessment Authority provides high quality curriculum, assessment and reporting that enables individual lifelong learning.



© Victorian Curriculum and Assessment Authority, 2014

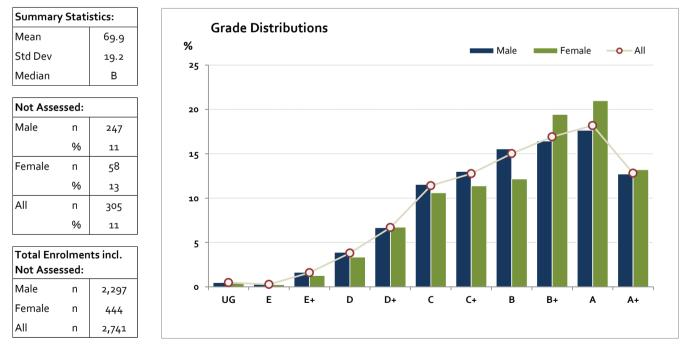


IT Applications

Graded Assessment 2 COURSEWORK UNIT 4

2013

~ .			-	-	-	_	_	-	_	_			
Grade		UG	E	E+	D	D+	C	C+	В	B+	A	A+	Total
Male	n	10	6	34	80	137	237	267	319	337	362	261	2,050
	%	0	0	2	4	7	12	13	16	16	18	13	100
Female	n	2	1	5	13	26	41	44	47	75	81	51	386
	%	1	о	1	3	7	11	11	12	19	21	13	100
All	n	12	7	39	93	163	278	311	366	412	443	312	2,436
	%	0	о	2	4	7	11	13	15	17	18	13	100
Cumul	n	12	19	58	151	314	592	903	1,269	1,681	2,124	2,436	
	%	о	1	2	6	13	24	37	52	69	87	100	
Score Ra	nges	0-9	10-13	14-23	24-37	38-47	48-57	58-65	66-73	74-81	82-91	92-100	Max 100



The Victorian Curriculum and Assessment Authority provides high quality curriculum, assessment and reporting that enables individual lifelong learning.



© Victorian Curriculum and Assessment Authority, 2014

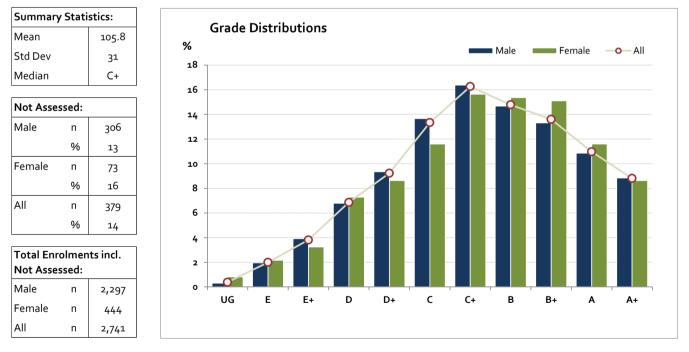


IT Applications

Graded Assessment 3 WRITTEN EXAMINATION

2013

		Distributio	,					1		1			
Grade		UG	E	E+	D	D+	С	C+	В	B+	A	A+	Total
Male	n	6	39	78	135	186	272	326	292	265	216	176	1,991
	%	0	2	4	7	9	14	16	15	13	11	9	100
Female	n	3	8	12	27	32	43	58	57	56	43	32	371
	%	1	2	3	7	9	12	16	15	15	12	9	100
All	n	9	47	90	162	218	315	384	349	321	259	208	2,362
	%	0	2	4	7	9	13	16	15	14	11	9	100
Cumul	n	9	56	146	308	526	841	1,225	1,574	1,895	2,154	2,362	
	%	0	2	6	13	22	36	52	67	80	91	100	
Score Ra	nges	0-17	18-38	39-53	54-68	69-82	83-96	97-110	111-122	123-133	134-145	146-180	Max 180



The Victorian Curriculum and Assessment Authority provides high quality curriculum, assessment and reporting that enables individual lifelong learning.



© Victorian Curriculum and Assessment Authority, 2014